

JOURNEY TO TRANSITIONAL GROWTH



QUICK HIGHLIGHTS

Backed by the organizational values- we are committed to work for tomorrow



Restarting Grinding section with a capacity of 6 Lac MT



Expansion in Grinding Capacity to 7 Lac MT



Starting of Integrated plant with Pyro processing section and New Cement Mill with enhanced capacity of 16 Lac MT



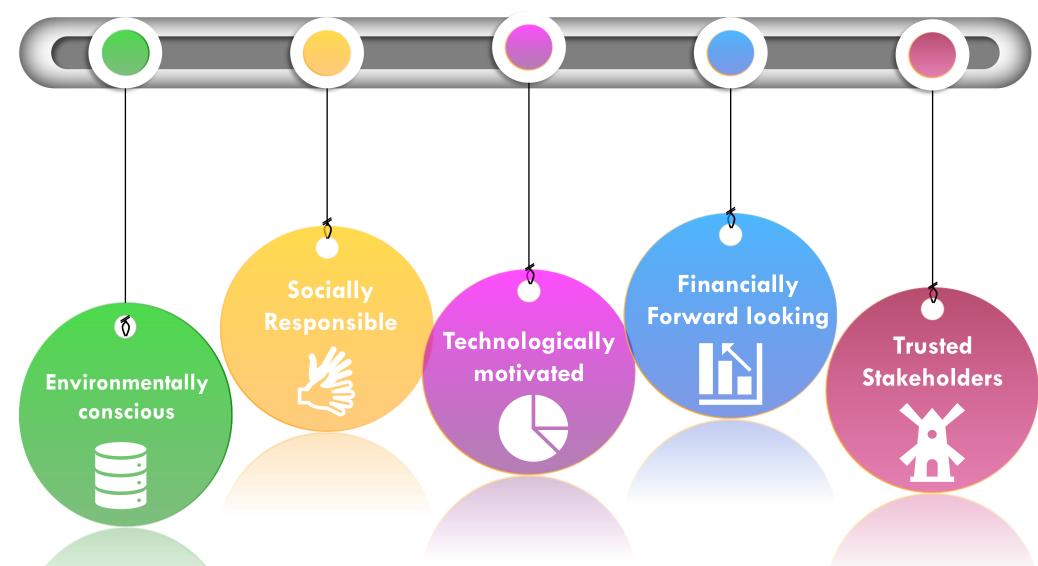
Expansion in Grinding Capacity to 22 Lac Mt





OUR LEVERAGING FACTORS-

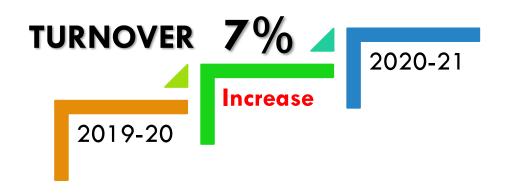




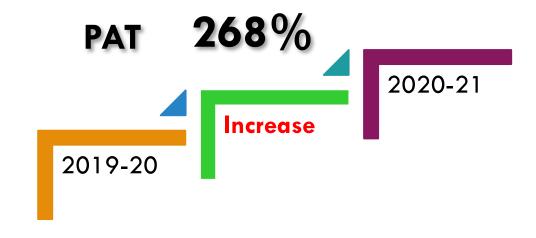


ACHIEVING MILESTONES — DELIVERING GROWTH





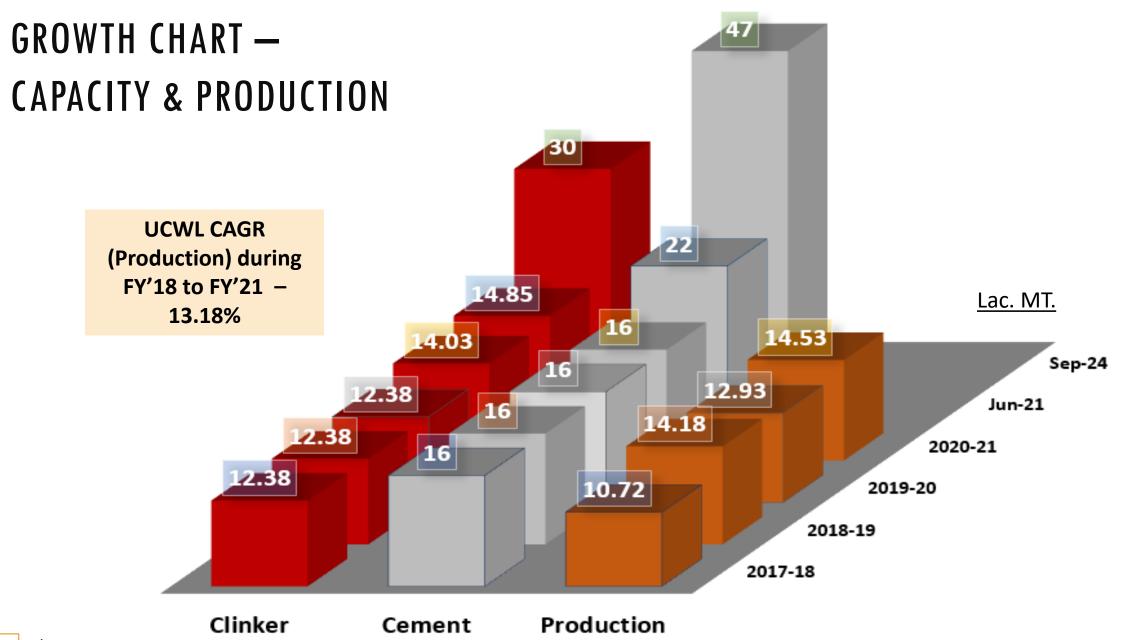










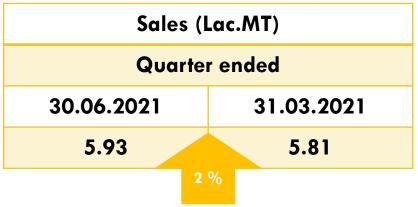


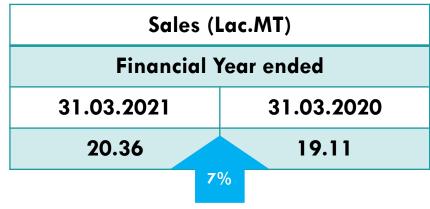


GROWTH CHART — PRODUCTION & SALES

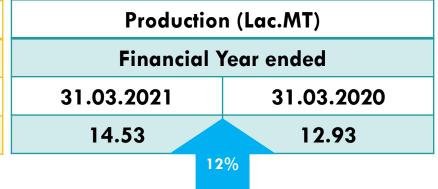






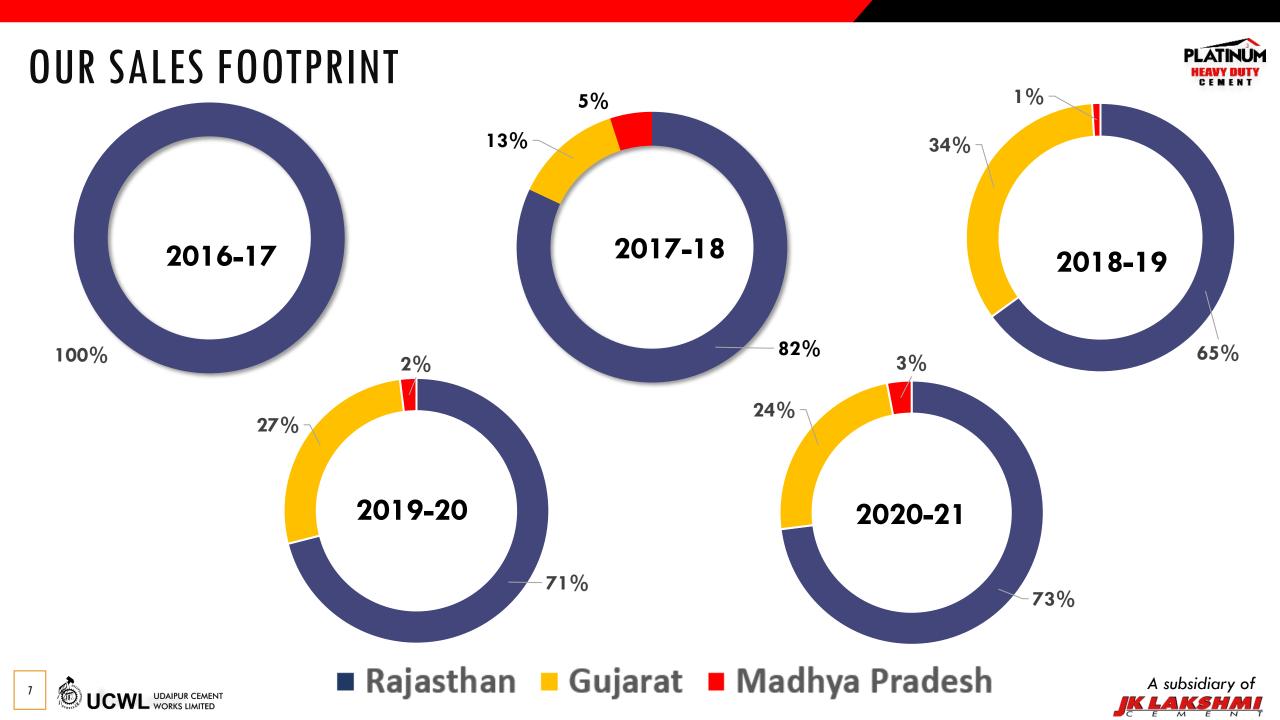


Production (Lac.MT)		
Quarter ended		
30.06.2021	31.03.2021	
4.63	4.0	
15	5 %	









FINANCIAL HIGHLIGHTS FOR 3 MONTHS ENDED



Sl.No.	Particulars
1	Net Sales
2	PBIDT (after other income)
3	PBDT
4	PBT (after exceptional items)
5	PAT
6	Total CI after Tax
7	OPM (on Net Sales)

Unit	
Rs. Crs.	

For 3 Months ended on		
30-06-2021	31-03-2021	
216	219	
42	45	
31	35	
23	20	
17	22	
17	22	
19%	21%	

Incr./Dec.(-) in		
Figures	%	
-3	-1%	
-4	-8%	
-4	-11%	
3	14%	
-5	-24%	
-5	-23%	



FINANCIAL HIGHLIGHTS — FOR 12 MONTHS ENDED



Sl.No.	Particulars
1	Net Sales
2	PBIDT (after other income)
3	PBDT
4	PBT (after exceptional items)
5	PAT
6	Total CI after Tax
7	OPM (on Net Sales)

Unit	
Rs. Crs.	

For 12 Months ended on		
31.03.2021	31.03.2020	
735	686	
151	126	
97	61	
57	27	
55	16	
55	15	
20%	18%	

Incr./Dec.(-) in		
Figures	%	
49	7%	
25	20%	
36	60%	
30	109%	
39	254%	
40	268%	
	2%	





BALANCE SHEET AS OF 31.03.2021



Rs. in Crores

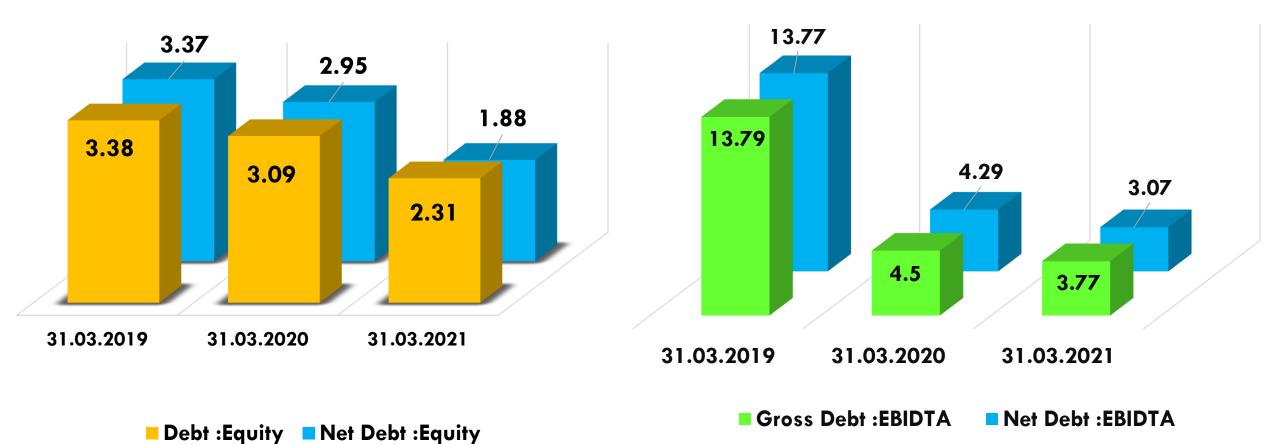
SI.No.	Particulars	As at	
31.140.	raiticulais	31.03.2021	31.03.2020
Α	Assets		
(1)	Non-Current Assets		
(a)	Net Fixed Assets	718	704
(b)	Investments	9	9
(c)	Other Non-Current Assets	66	71
		793	784
(2)	Current Assets		
(a)	Current Assets	76	108
(b)	Cash and Cash Equivalent	105	26
		182	134
	Total Assets	975	917
В	Equity and Liabilities		
(1)	Equity (Net Worth)	247	184
(2)	Liabilities:		
(1)	Borrowings:		
(a)	- Long Term	523	334
(b)	- Short Term	-	0.1
		523	334
(11)	Other Liabilities	205	400
	Total Liabilities	975	917





DEBT:EQITY & DEBT:EBIDTA RATIO



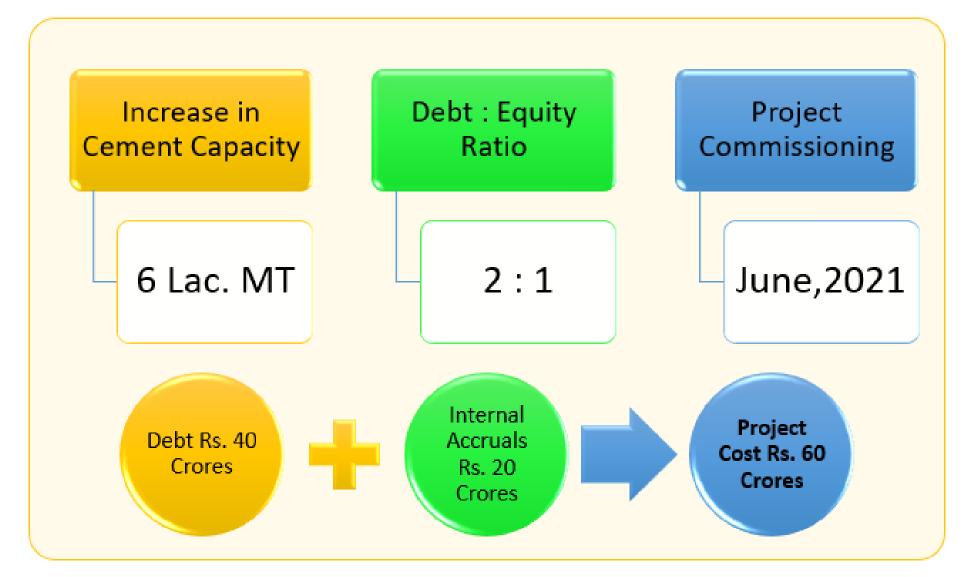






PROJECT COMPLETED- NEW CEMENT MILL - 3









MEGA PROJECT — CAPACITY EXPANSION



Increase in Increase in Debt : Equity **Project** Commissioning **Cement Capacity Clinker Capacity** Ratio 15 Lac. 25 Lac. 2.5:1 MT MT **Years** Promotors Project Cost Debt Rs. Contribution Rs. 1400 1000 Crores Rs. 400 Crores Crores

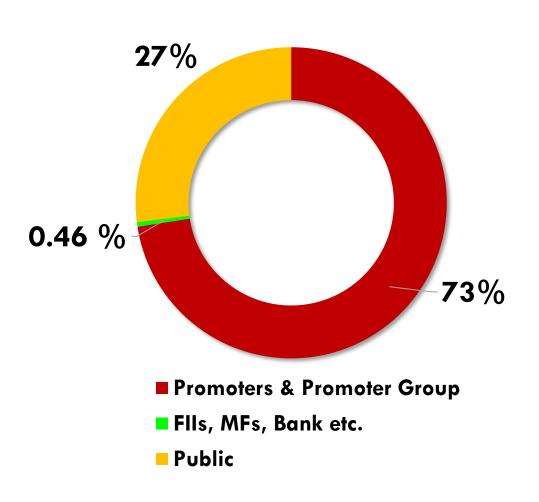




STAKEHOLDER'S TRUST



SHAREHOLDING PATTERN





Total Share Capital

II No. of Shares

(Face Value Rs. 4 Each)

Rs. 124.56 Crores

31.14 Crores







ESG FRAMEWORK — GUIDED BY THE SUSTAINABILITY AGENDA



"Integrated Sustainable Development Policy"

 for Strategic implementation of sustainable business practices





Udaipur Cement Works Limited (UCWL)

Integrated Sustainable Development Policy

(Covering ISO 9001:2015, ISO 14001:2015, ISO 45001:2018 and ISO 50001:2011)

We at UCWL commit ourselves to work for a better tomorrow by:

- Promoting in-house innovations.
- Encouraging purchase of energy-efficient products and services.
- Implementing business practices aligned to Sustainable Development Goals.
- Complying to all applicable legal, regulatory requirements and mandatory guidelines.
- Working for needs of marginalized section of the society through various Corporate Social Responsibility initiatives.
- Encouraging interactive participation from all relevant interested parties to identify viable aspects of continual improvement, to improve bottom line.
- Ensuring better Work Place & Culture through providing required resources, training, safe & healthy work environment and minimizing hazards & risks.
- Improving environmental aspects and tailing off through adoption of resource efficient technology, use of alternative fuels & raw materials, renewable energy and being water conscious to deliver sustainable products.

We shall imbibe the above commitments in our operations by communicating the same to all interested parties.

Date: 01-10-2018 UDAIPUR (Naveen Kumar Sharma) Whole Time Director







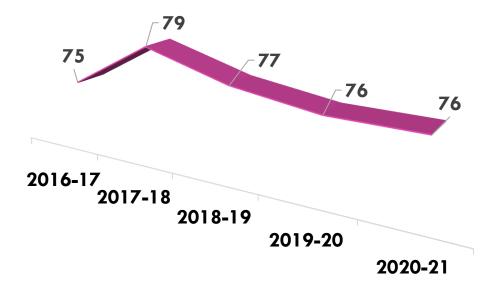




Energy Responsibility-

Electrical Energy Efficiency (Kwh/ton of cement)

Gained efficiency by 4% since FY 2017-18 and sustaining

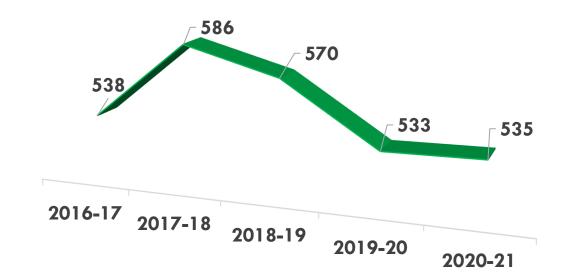




15 % Reduction by 2030 from FY 2017-18

Thermal Energy Efficiency (Kcal/kg of cement)

Gained efficiency by 9% since FY 2016-17 and reducing





10 % Reduction by 2030 from FY 2017-18













Renewable Energy Consumption share of total energy consumed = $\sim 48\%$

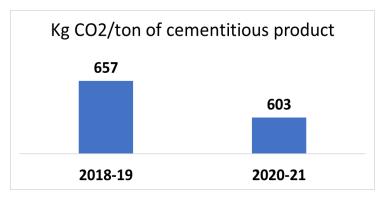
W.r.t above statement - We believe we are among the Highest Renewable Energy Consumers in cement / manufacturing sector in total energy mix



Mitigating Climate Change

Adopting Renewable Energy

Reduced Specific Carbon Emission by 8.2 % since 2018-19



(4)

16 % Reduction by 2030 from FY 2018-19

Installed Solar power generation capacity 10.4 MW





42 % increase in capacity by 2022 from FY 2020-21

37 Million Units Green energy generated per year from Waste heat recovery system since 2018-19



~91 Million kgs of CO2 eqv. Emissions mitigated

50% Share of renewable energy in total energy consumption by 2025











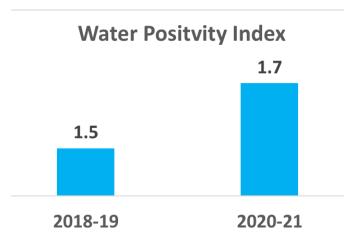






Water Positivity

Present water positivity of 1.7 Generating more than consuming

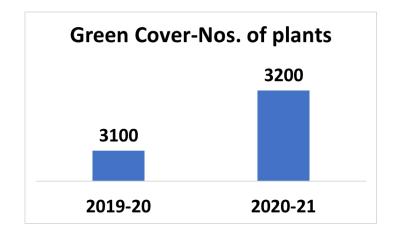




3 times water positive by 2025

Fresh Green Cover

Planting about 3000 plant saplings per year in and around our factory premises.






Sustaining survival rate of more than 85%

ZERO fatality/Major Accident

ZERO fatality / major accident





Sustaining "0" Fatality / major accident













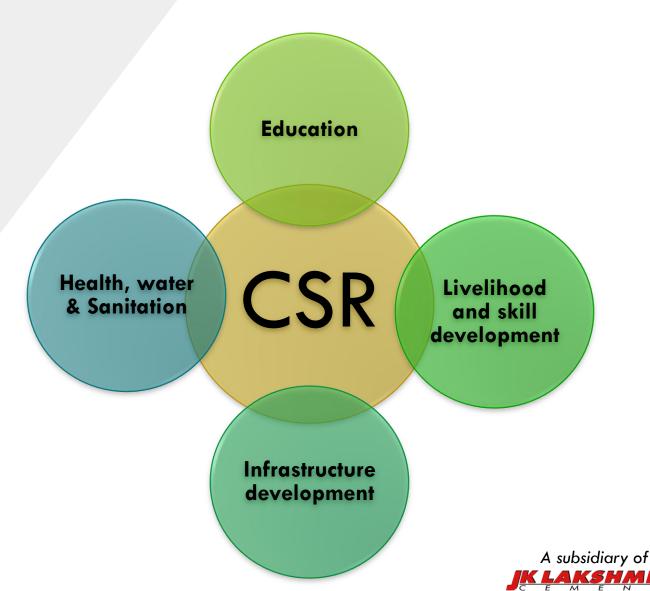






VISION:

To strengthen community relationship and to bring sustainable change in quality of life of neighborhood community through innovative solutions in Health, Education, Livelihoods & Rural Development.









Health and Safety

COVID - RESPONSE



villages



masks, stitched by CSR women Beneficiaries



Strict social distancing at Plant premises



Regular Sanitization of workplaces /vehicles

COVID-19 PREVENTION















USE FACE MASK

DISINFECT SURFACES

USE GLOVES





WASH HANDS















Corporate Social Responsibility (CSR)









Free Health Check up Camps

13 nos. Camps

480 nos. of beneficiaries

Free Eye Check up Camps

4 nos. of camps

298 Truck diver beneficiaries Farmers Exposure camp

2 Nos. of visits to Krishi vigyan kendras

51 Farmer beneficiaries covered

Tailoring course

4 workshops conducted

78 Nos. of beneficiaries

Veterinary camp

3 Nos. of Govt. Supported camps

548 Nos. of Animals/cattle monitored Computer training Programme

4 Nos. of Batches

75 Nos. of Student Beneficiary

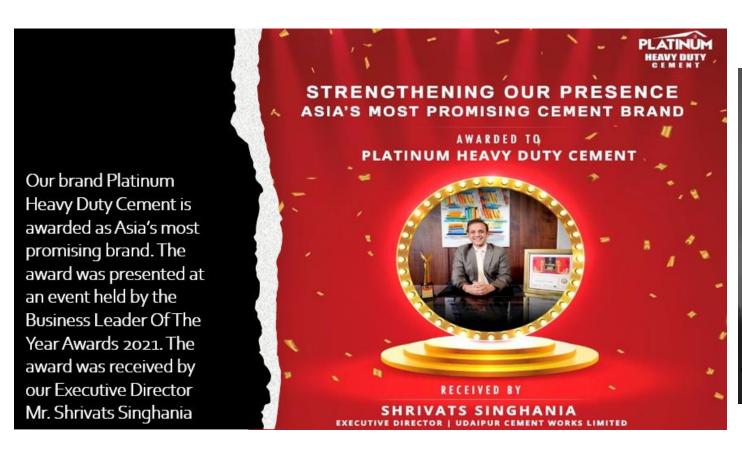
A subsidiary of



RECOGNITION AND FELICITATION



Asia's Most Promising Cement Brand & Industry Sector Safety Excellence









RECOGNITION AND FELICITATION



8th Exceed OHSS & HR Award & Appreciation letter by Sub- Divisional Officer











UDAIPUR CEMENT WORKS LIMITED

(A subsidiary of JK Lakshmi Cement Ltd.)

to live up to the Team's Belief since the commencement of the pandemic and appreciated the efforts made by the team for its outstanding performance to follow the six-step strategy defined and ensure NIL OCCURENCE positive cases in the factory premises.








A subsidiary of

RECOGNITION AND FELICITATION



Other Recognitions





Specific Power consumption up to Clinkerisation

in the

List of Top Ten Energy Efficient plants

in the

CII study

based on

Energy Award performance

of cement plants in India

Energy Award Performance2020-21

Certificate of Achievement

This is to certify that the poster submitted by

Udaipur Cement Works Limited

has been chosen as the

'Best Poster'

in the E-Poster Competition under the Category

'Creating awareness on Energy Efficiency & Energy Conservation'

This acknowledgement is based on the evaluation by the panel of Judges at 'EnerCon 2020' held during 7 - 12 December, 2020.

CII Godrej GBC- Best Energy Poster

Awareness on Energy Efficiency



• 2020-21






OUR OFFERINGS



Product profile







WAY FORWARD



Enhancing Solar power generation capacity by additional 4.35 MW (DC) to increase renewable energy share in energy mix

Work on Mega Project for Capacity expansion already taken up.

Reduction in Borrowing Cost on LT Loans through swapping.

Share of premium products further to increase.

Setting up of AFR Handling system for co-processing.

Continuous improvement in operational efficiencies.

Production and Marketing rationalization with holding company JKLCL







